# CAR Manual of Administrative Procedures Chapter IV Cession Rules and Procedures Revision Date Page 1 of 43

## A. Cession Reporting Requirements

### 1. General Information

### a. Ceding Business to Commonwealth Automobile Reinsurers

In order to cede business to Commonwealth Automobile Reinsurers (CAR), Servicing Carriers must submit a cession record to CAR. Servicing Carriers may submit cession records via FTP (File Transfer Protocol) transmission, or through CAR's online cession reporting application which may be accessed from the Reports page of CAR's website.

If the ceded policy is new business to the company or group, a Transaction Code 1 (New Business) cession record should be reported by the Servicing Carrier. If the ceded policy is renewal business to the company or group, a Transaction Code 2 (Renewal Business) cession record should be reported by the Servicing Carrier.

Cession records are accepted for only the three most current policy effective years, as specified in the Call Schedule published as a CAR Accounting and Statistical Notice at the beginning of each calendar year. A cession record received after reporting has ceased for an effective year will be rejected by CAR.

Note that if a Servicing Carrier cedes a policy that provides coverage for more than one automobile, the entire policy is considered to be ceded to CAR, subject to the cedeable limits and coverage limitations as specified in Rule 6 – Coverages of CAR's Rules of Operation.

For additional information relative to the reporting of cession records to CAR, refer to the Policy Edit Package and the Cession Edit Package which are available on the Manuals page of CAR's website.

### b. Determining the Effective Date of Cession

The date upon which loss coverage on a ceded policy begins is referred to as the cession effective date. The cession effective date is determined based upon the receipt date of the cession record as compared to the policy effective date and premium receipt date. The cession effective date will equal the policy effective date if:

- 1. CAR receives the Transaction Code 1 (New Business) cession record within 23 calendar days subsequent to the policy effective date.
- 2. CAR receives the Transaction Code 2 (Renewal Business) cession record on or before the policy effective date.

# CAR Manual of Administrative Procedures Chapter IV Cession Rules and Procedures Revision Date Page 2 of 43

Otherwise, the cession effective date will equal the date CAR receives the cession record. However, if CAR receives Transaction Code 11 (New or Renewal) premium prior to receipt of the cession record, the receipt date of the earliest reported premium record will be the cession effective date. Note that in the case where the earliest premium records reported on a ceded policy are washout records, CAR will not use those premium records to determine the cession effective date.

### 2. Automatic Cession Backdate

## a. Electing a 100% Cede Option

A Servicing Carrier may elect to cede 100% of an Exclusive Representative Producer's (ERP's) new business. If a Servicing Carrier elects this option, the cession effective date of all reported Transaction Code 1 (New Business) cession records will be automatically backdated to the policy effective date, regardless of the date that CAR received the cession record.

CAR must receive the Servicing Carrier's notification of its election to cede 100% of an ERP's new business within the timeframes specified in Rule 13.B.7.c. of CAR's Rules of Operation.

For policies with effective dates prior to January 1, 2022, all reported Transaction Code 1 (New Business) cession records from producers assigned to the Servicing Carriers appointed to service residual market taxi, limousine and car service business are provided with automatic cession backdates. For policies with effective dates January 1, 2022 and subsequent, the automatic backdate of all commercial cessions, including taxi, limousine, and car service business, will only occur if the Servicing Carrier has elected to cede 100% of the Exclusive Representative Producer's new business.

If the automatic backdate option is not selected, all reported Transaction Code 1 (New Business) and 2 (Renewal Business) cession records will receive a cession effective date using the cession effective date calculation procedures noted in Section A.1.b. of this Chapter.

### b. Monitoring Servicing Carrier Compliance with 100% Cede Option

For those ERPs for which a Servicing Carrier has elected the 100% cede option, CAR monitors the latest three reporting years for cession activity. On a quarterly basis, information that identifies the industry volume, by company, of backdated cessions is published in CAR's Operational Reports which is available on Reports page of CAR's website under the Company Status Reports link. The information provided includes the number of each Servicing Carrier's policies that are eligible for backdate and the number and percentage of cessions backdated. If more than 5% of the Servicing

# CAR Chapter IV Cession Rules and Procedures Revision Date Page 3 of 43

Carrier's total new business cessions are backdated, or if more than 5% are backdated but fall within the 5% and 25 policies in error tolerance level, that information will also be identified.

After the second quarter of the calendar year, if CAR determines that more than 5% and 25 policies of a Servicing Carrier's new business cessions from ERPs for a particular policy effective year have been automatically backdated, CAR will request the Servicing Carrier to provide CAR with a written description of the cause of their reporting problem, including an action plan for timely reporting in the future.

Any problematic reporting patterns will be brought to the attention of the Compliance and Operations Committee.

### 3. Submission Methods

A Servicing Carrier may not submit a cession record more than 90 calendar days prior to the policy effective date. Cession records submitted outside that time period will not be accepted by CAR's cession system. Cession records may be reported to CAR using the following methods:

a. Reporting Cession Records via CAR's Online Cession Application

Cession records may be reported using CAR's online cession application. For additional information relative to the specific cession screens to be utilized by Servicing Carriers, refer to Section D. of this Chapter.

On CAR's website, from the Reports tab (Exhibit IV-A-1), log in and click on the Cessions link (Exhibit IV-A-2) to access the cession data and reports screens.

From the Cessions screen (Exhibit IV-A-3), click on the Cession Entry link to add a cession record. Enter the following fields on the Cession Entry screen (Exhibit IV-A-4). Note that the application does not allow for blank fields. If a field is left blank, the application will provide a prompt to complete the field.

The following instructions apply:

- 1) Company Code The three-digit company code associated with the user's log-on ID is displayed. This code is also the three-digit code used to report premium and loss accounting/statistical data.
- 2) CAR ID Code Select the code that reflects the type of relationship that exists between the Servicing Carrier and the producer writing the policy. Acceptable codes are as follows:

# CAR Manual of Administrative Procedures Chapter IV Cession Rules and Procedures Revision Date Page 4 of 43

4 = Ceded Business from Voluntary Agents

This includes ceded business from voluntary agents or written directly by the company.

5 = Ceded Business from ERPs (No voluntary contract)

This includes ceded business from an ERP with whom the Servicing Carrier does not have a voluntary motor vehicle insurance contract.

- 3) Policy Identification Number Enter the complete policy number consisting of three to sixteen alphabetic and/or numeric characters. This number must be the same number and in the same format used to identify premium and loss transactions for the policy as reported in the detailed statistical shipments reported to CAR on a monthly basis.
- 4) Policy Effective Date Enter the policy effective date (month/day/year) of the policy. The effective year must equal a valid cession reporting year and the policy effective date must be no later than the current date plus 90 calendar days.
- 5) Policy Expiration Date Enter the policy expiration date (month/day/year). This date cannot be greater than two years after the policy effective date.
- 6) Risk Indicator Select the one-digit code applicable to the risk(s) written on the policy. Acceptable codes are as follows:

Policies with effective dates December 31, 2021 and prior:

1 = Taxicab, Limousine or Car Service Policy

All risks on the policy must have a Taxicab, Limousine or Car Service classification code, as listed in the Commercial Statistical Plan.

2 = Other Commercial Policy (Not Taxicab, Limousine or Car Service)

All risks on the policy must have a classification code, listed in the Commercial Statistical Plan that is not a Taxicab, Limousine or Car Service classification code.

Policies with effective dates January 1, 2022 and subsequent:

2 = Commercial Policy

## CAR Chapter IV Cession Rules and Procedures Revision Date Page 5 of 43

All risks on the policy must have a classification code listed in the Commercial Statistical Plan.

- 7) Transaction Code Select the one-digit numeric code. Acceptable codes are as follows:
  - 1 -New Business (to the company)
  - 2 Renewal Business (to the company)
  - 4 Policy Not Taken or Cancelled

Note that if the Servicing Carrier has already reported premium for the policy, a Transaction 4 cession record must not be reported. Instead, cancellation premium records should be reported in a monthly accounting/statistical shipment. For additional information, refer to Section C.1. of this Chapter.

## 5 - Policy Not Ceded

Note that if the Servicing Carrier has already reported premium for the policy, a Transaction 5 cession record must not be reported. Instead, cancellation premium records should be reported in a monthly accounting/statistical shipment. For additional information, refer to Sections C.1. and C.3. of this Chapter.

- 8) Insured's Name Enter the last name first, followed by the first name and middle initial. For partnerships, corporations, etc., enter the full name. The name must be at least one and no more than sixteen alphabetic and/or numeric characters.
- 9) Producer Code Enter the unique producer code number as assigned by the Servicing Carrier. The Producer Code must consist of three to six alphabetic and/or numeric characters.

The application will not allow Servicing Carriers to add a cession record that contains a fatal error. The field containing the fatal error will be identified and the cession record will not be added unless the fatal error condition is corrected. If the Servicing Carrier creates a non-fatal error when adding a cession record, the field in error will be identified and the Servicing Carrier will be given the option to either correct the field in error or to continue and add the error record to CAR's cession database. If the Servicing Carrier chooses to add a cession record that contains a non-fatal error, the record will be immediately loaded to the cession database and will display on the Cession Correction screen (Exhibit IV-D-3). For additional information relative to cession error correction procedures, refer to Section E. of this Chapter.

# CAR Chapter IV Cession Rules and Procedures Revision Date Page 6 of 43 Manual of Administrative Procedures Cession Rules and Procedures 2021.09.08 6 of 43

Note that all cession records entered via the cession reporting application in a single day are considered one batch.

### b. Reporting Cession Records via FTP Transmission

To report cession records to CAR via FTP transmission, Servicing Carriers must complete the FTP User Account Request Form located on CAR's website, under the Data Transfers link. Once the FTP Account has been established, cession record transmissions can be submitted directly via CAR's FTP site.

Servicing Carriers can report cession records via FTP transmission on a continual basis with no more than 15 batches allowed in one day and with transmissions not to exceed one hour of transmission time.

CAR will assign a receipt date to a cession transmission submission according to the date and time that the transmission was started. All transmissions submitted to CAR on a weekend or holiday or submitted on a CAR business day after 7:00 p.m. Eastern Standard Time will be assigned a receipt date equal to the following CAR business day. All transmissions submitted to CAR before 7:00 p.m. Eastern Standard Time on a CAR business day will be assigned a date received equal to the date of transmission. Cessions reported via FTP transmission are processed nightly for formatting verification and loaded to the permanent database file the following day.

The record layout for cession records reported via FTP transmission is as follows:

Location	Field Length	Field Name	Contents		
1	1	Kind of Record	Numeric: 1 – indicates cession record		
2-3	2	State Code	Numeric: 20 – indicates Massachusetts		
4 – 9	6	CAR Use Only			
10	1	CAR ID Code	Numeric: 4 – Voluntary Agent Business 5 – ERP Business		
11 – 14	4	Company Code	Numeric: Three-digit code as assigned by CAR preceded by a zero (0). This should be the same three-digit code used to report premium and loss statistical data.		

Location	Field Length	Field Name	Contents				
31 – 36	6	Effective Date	Numeric: Effective date of the policy in month/day/year order:  Month: two digits, 01 through 12  Day: two digits, 01 through 31  Year: two digits, valid effective year  The policy effective date cannot be later than the current d plus 90 calendar days.				
37 – 42	6	Expiration Date	Numeric: Expiration date of the policy in month/day/year order.  Month: two digits, 01 through 12 Day: two digits, 01 through 31 Year: two digits, valid expiration year				
43	1	Risk Indicator	Numeric: Policies effective December 31, 2021 and prior: 1 – Taxi, Limousine or Car Service Policy 2 – All Other Commercial Policy Policies effective January 1, 2022 and subsequent: 2 – Commercial Policy				
44	1	Transaction Code	Numeric:  1 – New Business  2 – Renewal Business  4 – Policy Not Taken or Cancelled  5 – Policy Not Ceded				
45 – 49	5	Reserved for Future Use					
50 – 55	6	Producer Code	Alphanumeric: The unique company assigned code number for each producer, consisting of at least three, but no more than six, alphabetical and/or numeric characters. Must be left justified.				
56 – 64	9	Reserved for Future Use					
65 – 80	16	Insured's Name	Alphanumeric: The last name first followed by the first name and middle initial. Must be left justified and consist of at least two characters. For partnerships, corporations, etc., enter a name that clearly identifies the insured.				

Cession record FTP transmissions must also contain certain shipment identification records that will be used by CAR to control the processing of the data submitted, including a begin transmission record, batch control record(s) and an end of transmission record. The following coding instructions should be used:

# CAR Manual of Administrative Procedures Chapter IV Cession Rules and Procedures Revision Date Page 8 of 43

## (1) Begin Transmission Record

The begin transmission record is an 80-character record that is used to provide information identifying the submission. The begin transmission record must be the first record contained in every transmission and there must only be one begin transmission record per transmission.

Location	Field Length	Field Name	Contents		
1	1	Kind of Record	Numeric: 2 – indicates FTP transmission		
2 - 3	2	Type of Submission	Numeric: 01 – indicates original submission		
4 - 7	4	Account Identification Number	Alphanumeric: Four-character alphanumeric identification number as assigned by CAR or the company.		
8 - 11	4	Filler			
12 - 17	6	Creation Date	Numeric: indicates the system date (YYMMDD) upon which the company internally created the transmission.		
18 - 80	63	Filler			

## (2) Batch Control Record(s)

At the option of the Servicing Carrier, a transmission can be divided into several groups (or "batches") of detail cession records for control purposes. In such cases, one 80-character batch control record must follow the last detail cession record of each group. Note if the submission is not divided into batches, a single batch control record must follow the last detail cession record in the transmission.

Location	Field Length	Field Name	Contents	
1	1	Kind of Record	Numeric: 5 – indicates batch control record	
2 - 3	2	Type of Submission  Numeric: 01 – indicates original submission		
4 - 10	7	Total Records in Batch Numeric: right justified with leading positions zero filled. Denot number of records in the preceding batch.		
11	1	Filler		
12 - 14	3	Company Number	Numeric: three-digit company number assigned by CAR	
15 - 80	66	Filler		

## (3) End-Of-Transmission Record

The 80-character end-of-transmission record must be the last record in a cession transmission.

Location	Field Length	Field Name	Contents		
1	1	Kind of Record	Numeric: 9 – indicates end-of-transmission record		
2 - 3	2	Type of Submission	Numeric: 01 – indicates original submission		
4 - 7	4	Account Identification Number	Alphanumeric: Four-character alpha-numeric identification number as assigned by CAR or the company.		
8 - 11	4	Filler			
12 - 18	7	Total Records in Transmission	Numeric: right justified with leading positions zero-filled. Denotes total number of records in the transmission (including detail cession records and batch control records but excluding the begin transmission record and the end-of-transmission record).		
19 - 80	62	Filler			

# CAR Manual of Administrative Procedures Chapter IV Cession Rules and Procedures Revision Date Page 10 of 43

## 4. Cession Acknowledgment Procedures

To acknowledge CAR's receipt of transmitted cession records, companies may reference the following reports:

### a. FTP Transmissions Report

The FTP Transmissions Report on CAR's website is updated on a daily basis to provide summary level information relative to a company's cession record transmissions. Transmissions will be acknowledged on a batch level and will include the following information:

- Company Number
- Date Processed by CAR
- Account Identification Number
- Transmission Time
- Transmission Date
- Number of Cessions (from the company reported batch control record)
- Total Cession Records Received (as counted from data submission)

If the Number of Cessions count from the batch control record does not match the Total Cession Records Received count, CAR will contact the company and may reject the cession submission.

Additionally, upon request by a Servicing Carrier, CAR will transmit through its FTP site, a data file that contains those cessions that were added to CAR's cession database file and cession corrections that were processed. Companies can use this file to automate their cession verification procedures by matching the cessions the company intended to submit to those actually loaded to CAR's cession database. For record layout information, contact CAR's Operations Services Department.

## b. Online Cession Activity Acknowledgement

All cession activity occurring via CAR's online cession reporting application is immediately loaded to CAR's cession database and may be acknowledged by viewing the Cession Records screen (Exhibit IV-D-1) to confirm the addition of specific cession records. Servicing Carriers may enter start and stop load dates to view cessions processed during a specific period of time.

Additionally, for balancing purposes, Servicing Carriers may obtain summary counts from the Batch Totals screen (Exhibit IV-D-7) of cessions added, corrected and deleted, immediately following the cession activity. Servicing Carriers may review these screens at any time to verify cession reporting.

CAR | Manual of Administrative Procedures
Chapter IV | Cession Rules and Procedures
Revision Date | 2021.09.08 | 11 of 43

Any identified problems must be reported to CAR as soon as possible so that CAR may process any necessary adjustments or cession backdates, if appropriate. For additional information relative to cession backdate procedures, refer to Section H. of this Chapter.

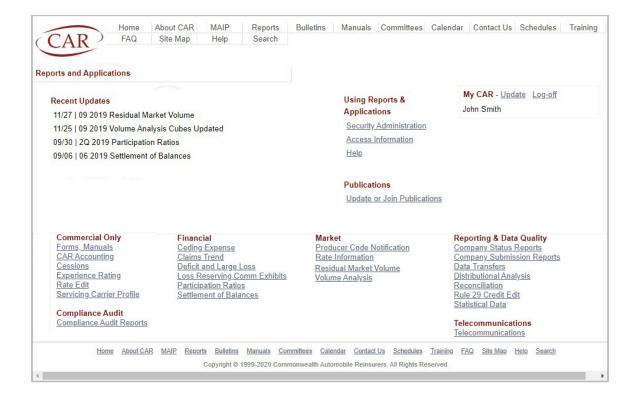
CAR Chapter IV Cession Rules and Procedures
Revision Date Page 12 of 43

## EXHIBIT IV-A-1 COMMAUTO.COM REPORTS SCREEN

CAR  Reports and Applica	Home FAQ	About CAR Site Map	MAIP Repu		etins Ma	nuals	Committees	Calendar	Contact Us	Schedules	Training
Recent Updates 11/27   09 2019 11/25   09 2019 09/30   2Q 2018 09/06   06 2019	Residual M Volume An Participati	alysis Cubes U on Ratios	pdated		<b>A</b> p Se <u>A</u> c	oplication	ports & ons Administration nformation		Secure Acces User ID Password Log-on	es s	
						ıblication pdate o	ons r Join Publica		Forgot Passwo	ord	
Commercial Only Forms, Manuals CAR Accounting Cessions Experience Rating Rate Edit Servicing Carrier Pro	ofile	Claims Deficit Loss R Particip	Expense	khibits	Market Producer C Rate Inforr Residual M Volume An	mation Market \		Co Da Di Re Ru	porting & Dat ompany Status ompany Submis stat Transfers stributional Ana occonciliation ale 29 Credit Ecatistical Data	Reports ssion Reports	
Compliance Audit Re		R MAIP Repor		ls Committees		Contact		Te	lecommunica lecommunication	ons	

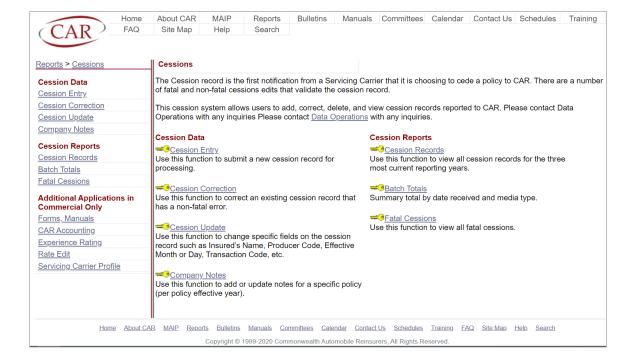
# CAR Chapter IV Cession Rules and Procedures Revision Date Page 13 of 43

## EXHIBIT IV-A-2 LOG-IN SCREEN



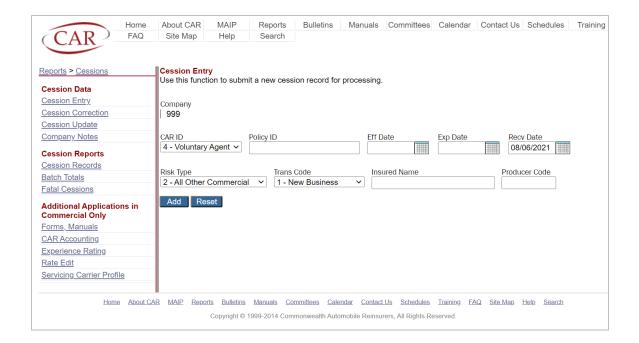
# CAR Chapter IV Cession Rules and Procedures Revision Date Page 14 of 43

## EXHIBIT IV-A-3 CESSIONS SCREEN



CAR Chapter IV Cession Rules and Procedures
Revision Date Page 15 of 43

## EXHIBIT IV-A-4 CESSION ENTRY SCREEN



# CAR Manual of Administrative Procedures Chapter IV Cession Rules and Procedures Revision Date Page 16 of 43

### B. Extending a Policy

### 1. General Information

A policy may only be extended with a policyholder's approval. The Servicing Carrier must make relevant documentation available to CAR upon request.

If a ceded policy is to be extended, the extended period must also be ceded. However, if the Servicing Carrier desires to, instead, retain the policy as voluntary business, the original ceded policy must be canceled and a new voluntary policy must be written. Refer to Section C.3. of this Chapter for reporting instructions.

If a company wishes to cede an extended policy that was previously voluntary, the entire policy premium is due CAR but the Servicing Carrier's responsibility for loss coverage will be relinquished as of the cession effective date. This procedure is similar to that of a mid-term cession of a policy as referenced in Section B.1. of Chapter V – Premium of this Manual. The dates of the cession record must be the original policy effective date and the new expiration date.

As an alternative to extending a voluntary policy and then ceding it, the company may cancel and rewrite the voluntary policy under a new policy number.

## 2. Reporting Options

When a ceded policy is extended, options for the reporting of cession and premium records are as follows:

### a. Extension by Endorsement

- 1) Submit Transaction 12 (Endorsement or Policy Extension) premium records under the original policy number to inform CAR of the extension. CAR must receive these records no later than the accounting month following the effective date of the extension. The premium records will be coded as follows:
  - (a) The policy expiration date reported on the premium records must reflect the new, extended policy expiration date. The new policy expiration date cannot be more than 24 months later than the original policy effective date.
  - (b) Report the additional premium and exposure for the period between the original policy expiration date and the new extended policy expiration date.
  - (c) The policy effective date reported on the premium records must be the original policy effective date.

# CAR Manual of Administrative Procedures Chapter IV Cession Rules and Procedures Revision Date Page 17 of 43

- (d) The transaction effective date must be the policy expiration date of the original policy.
- 2) Any transactions occurring subsequent to the extended policy expiration date must be reported with a Transaction Code 12 (Endorsement or Policy Extension), the original policy effective date and the new, extended policy expiration date.
- 3) A cession correction that updates the cession record to reflect the new, extended policy expiration date must be processed via CAR's online cession reporting application. This correction must be processed prior to the original policy expiration date. Refer to Section E. of this Chapter for additional information relative to the reporting of cession corrections.

## b. Extension by Cancellation and Rewrite

If the policy is extended by cancellation and rewrite, report the unearned premium from the original policy as a Transaction Type Code 13 (Cancellation of Policy Pro Rata or Short Rate) premium record. Report the new policy premium with a Transaction Type Code 11 (New or Renewal) and the new policy number to identify the rewritten policy.

### C. Cession Termination Procedures

Cession of a risk automatically terminates on the expiration date of the policy, unless the policy has been terminated or removed from CAR at an earlier date. It is also permissible for a Servicing Carrier to terminate the cession of a policy mid-term and rewrite the policy as voluntary business. Refer to Section C.3. of this Chapter for additional information.

### 1. Policy Not Taken - Cession Flat Cancellation

When a Servicing Carrier cedes a policy and the policyholder fails to furnish a renewal application on a form as prescribed by the Commissioner, or fails to pay renewal premiums, estimated renewal premiums, or deposit premiums as required, a flat cancellation of cession will be allowed provided that the policy is canceled by legal notice which takes effect within 65 days of the policy's effective date. This shall be done in one of two ways depending on the accounting practices of the Servicing Carrier.

# CAR Manual of Administrative Procedures Chapter IV Cession Rules and Procedures Revision Date Page 18 of 43

### a. Report a Transaction Code 4 Cession Record

If the Servicing Carrier has not yet recorded the premium as written premium, the Servicing Carrier must notify CAR of cession termination by submitting a Transaction Code 4 (Policy Not Taken or Cancelled) cession record via the online cession reporting application or by FTP transmission. The Servicing Carrier must submit the Transaction Code 4 cession record within 90 calendar days after the policy effective date.

## b. Report Transaction Code 15 Premium Records

If the Servicing Carrier has recorded the premium as written, the termination of cession must be accomplished by reporting Transaction Code 15 (Cancelled Flat) premium records. A Transaction Code 4 cession record should not be submitted.

### 2. Flat Cancellation Audit

Servicing Carriers are monitored for proper reporting of Transaction Code 4 (Policy Not Taken or Cancelled) cession records and Transaction Code 15 (Cancelled Flat) premium records to assure that policies have been properly flat cancelled. A Servicing Carrier must maintain documentation that verifies that the policy was not taken for a minimum of 10 months.

Semiannually, in February and August, CAR will randomly sample ceded policies that have been flat canceled by Servicing Carriers via Transaction Code 4 (Policy Not Taken or Cancelled) cession records and Transaction Code 15 (Cancelled Flat) premium records. Sampling of flat cancellations will be performed separately by policy effective year and by transaction code for the three most recent policy effective years. No more than 10 policies will be selected for each policy effective year.

The February sample will include those policies that were flat canceled by Transaction Code 15 (Cancelled Flat) premium records during the June through November accounting/statistical shipments, and Transaction Code 4 (Policy Not Taken or Cancelled) cession records received from approximately July 2 through January 1. The August sample will include those policies that were flat canceled by Transaction Code 15 premium (Cancelled Flat) records during the December through May accounting/statistical shipments, and Transaction Code 4 (Policy Not Taken or Cancelled) cession records received from approximately January 2 through July 1.

Upon notification, Servicing Carriers may view the February and August samples by clicking on the Flat Cancel Sample link from the CAR Accounting screen (Exhibit IV-C-1). From the Flat Cancel Sample screen (Exhibit IV-C-2) and the Flat Cancel Sample Details screen (Exhibit IV-C-3), Servicing Carriers may view the individual policies that require supporting documentation. The

# CAR | Manual of Administrative Procedures Chapter IV | Cession Rules and Procedures Revision Date | 2021.09.08 | 19 of 43

Servicing Carrier will be required to provide CAR, within 60 days, proper documentation to validate the flat cancellation for at least 80% of each category of sampled policies. For samples of less than five canceled policies, the Servicing Carrier must provide valid documentation for all policies in the sample in order to avoid a penalty.

Supporting documentation must be uploaded to CAR through the online cession application. The following is acceptable documentation that may be submitted to validate the flat cancellation of a policy:

- Statutory Notice of Cancellation
- Plate Return Receipt
- Notice of Transfer of Insurer
- Registry of Motor Vehicle System Printouts for Plate Return
- Registry of Motor Vehicle System Printouts for Transfer of Insurer
- Cancellation Request/Policy Release Form
- Evidence that the policy was ceded under another policy
- Evidence that the policy was canceled prior to renewal
- Notification for request for Cancellation from the Agent or Insured (this documentation must be signed and clearly display the effective date of the policy)

When a Servicing Carrier cannot provide proper documentation for the required percentage of sampled policies, a penalty equal to the established cession/no premium write-off penalty amount for the particular policy effective year of the policy for which documentation cannot be provided, or the cession/no premium write-off penalty amount established for the latest policy effective year, will be assessed for each policy until the limit has been met. Penalties will be applied in each of the following cases:

- a. The Servicing Carrier cannot supply CAR, by the established due date, with acceptable documentation of the flat cancellation.
- b. The documentation provided by the Servicing Carrier reveals that the policy should not have been flat canceled. For example, the policy was actually in-force for a period of time and the decision to retain the policy as voluntary business was made after the policy's effective date.
- c. For flat cancellations occurring as a result of failure to furnish a rating statement and/or failure to pay renewal or deposit premiums, the flat cancellation was reported after the established time limitations.

Additionally, those Servicing Carriers that fail to provide flat cancellation documentation by the established due date will be assessed a late penalty fee as follows:

# CAR Manual of Administrative Procedures Chapter IV Cession Rules and Procedures Revision Date Page 20 of 43

Documentation Received	Late Penalty Amount
1-14 Calendar Days After the Due Date	\$250
15 Calendar Days or More After the Due Date	\$500

For additional information relative to the flat cancellation audit, refer to Section X. of the Policy Edit Package, which is available on the Manuals page of CAR's website.

## 3. Policy Not Ceded – Removal of Ceded Business

After ceding a policy to CAR, a Servicing Carrier may decide to retain the policy as voluntary business. The following reporting procedures apply and are dependent upon whether the decision to retain the policy as voluntary is made before or after the policy takes effect.

## a. Prior to the Policy Effective Date

If the decision to retain a policy as voluntary is made prior to the effective date of the policy, the Servicing Carrier should submit a Transaction Code 5 (Policy Not Ceded) cession record to CAR using the online cession reporting application or via FTP transmission. The Transaction Code 5 (Policy Not Ceded) cession must be received prior to the policy effective date.

### b. Mid-Term Removal

If the decision to retain the policy as voluntary is made after the policy has already taken effect, the following procedures apply for the mid-term removal of the policy from CAR:

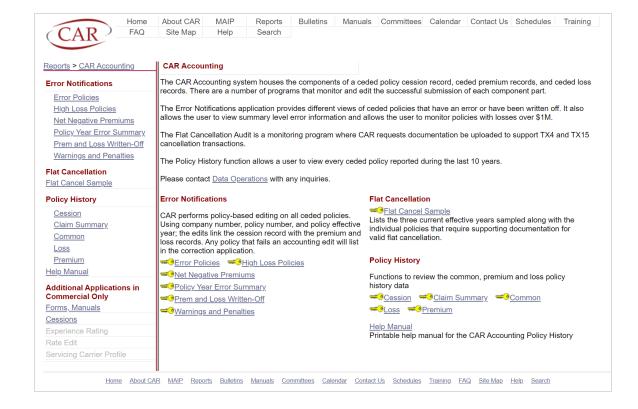
- 1) Policies may be removed from CAR as of the date the decision is made to retain the policy as voluntary or as of a future date during the ceded policy's term.
- 2) Transaction Code 13 (Cancellation of Policy Pro Rata or Short Rate) premium must be reported for the ceded policy, under the original ceded policy number, no later than two accounting months after the effective month and year that the policy was removed as ceded. The Transaction Effective Date reported on the premium must reflect the effective month and year of the removal.
- 3) Transaction Code 11 (New or Renewal) premium records must be reported under the new voluntary policy number no later than two accounting months after the effective month and year of the removal as a ceded policy. The Transaction Effective Date reported on the premium record must reflect the effective month and year of the removal.

CAR Chapter IV Cession Rules and Procedures
Revision Date Page 21 of 43

- 4) Reinstatement, for any reason, of a policy that had been previously removed as ceded from CAR and then retained as voluntary business is prohibited. The policy may be re-ceded to CAR midterm during the policy period, however, loss coverage would commence only as of the re-cede date, but the full policy premium would be due CAR. The policy may also be ceded to CAR upon expiration of the voluntary policy's term.
- 5) Any attempt by a Servicing Carrier to circumvent these procedures, including the reporting of a loss that occurred after the removal date as CAR business, will be brought to the attention of CAR's Governing Committee.

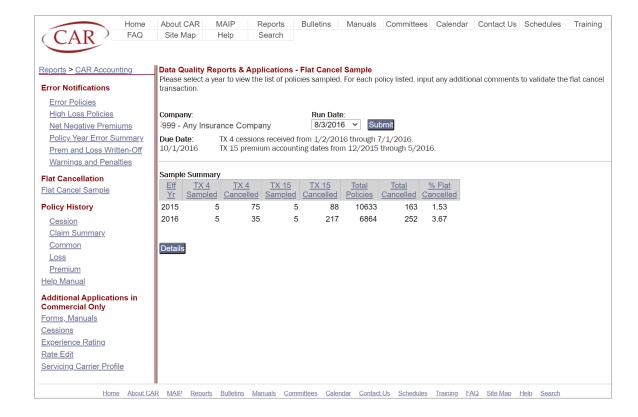
# CAR Manual of Administrative Procedures Chapter IV Cession Rules and Procedures Revision Date Page 22 of 43

### EXHIBIT IV-C-1 CAR ACCOUNTING SCREEN



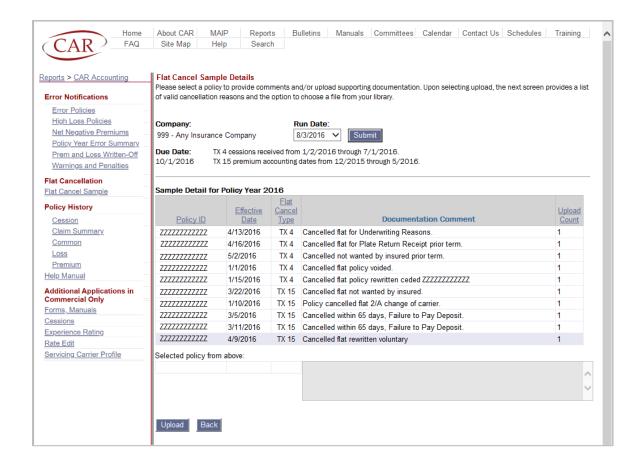
CAR Chapter IV Cession Rules and Procedures
Revision Date Page 23 of 43

## EXIBIT IV-C-2 FLAT CANCEL SAMPLE SCREEN



# CAR Chapter IV Cession Rules and Procedures Revision Date Page 24 of 43

### EXHIBIT IV-C-3 FLAT CANCEL SAMPLE DETAILS SCREEN



# CAR Manual of Administrative Procedures Chapter IV Cession Rules and Procedures Revision Date Page 25 of 43

## **D. Online Cession Application Screens**

### 1. Cession Records Screen (Exhibit IV-D-1)

The Cession Records screen displays all cession records loaded to CAR's database file for the three most current cession reporting years. Servicing Carriers may browse cession records by producer code, error code and status (active, deleted, nulled (by Transaction 4 cession)/unceded (by Transaction 5 cession), or corrected) or by specific policy identification number. Note that for cession corrections, both the original cession record and the cession correction record are displayed. Servicing Carriers may also view cession records by specific load date or effective date.

Also note that if requested by a Servicing Carrier, CAR is able to provide a spreadsheet version of active cessions for the most recent policy effective year that has been closed-out for cession reporting. Refer to Section G. of Chapter VIII – Data Reporting, Accounting Edit and Correction Procedures of this Manual for further information relative to CAR's close-out of older policy effective years for reporting purposes.

## 2. Cession Entry Screen (Exhibit IV-D-2)

The Cession Entry screen is used to add cession records to CAR's cession database file. Adding a cession record that has a fatal error will not be allowed. Refer to Section A.3.a. of this Chapter for additional information.

### 3. Cession Correction Screen (Exhibits IV-D-3 and IV-D-4)

The Cession Correction screens display cession records that have been loaded to CAR's cession database file but contain a non-fatal cession error. The three most current cession reporting years are displayed. Servicing Carriers may view cessions in error by specific receipt date or effective date to assist in the coordination of cession correction efforts. A correction that creates a fatal error will not be allowed. Refer to Section E. of this Chapter for cession correction information and procedures. Refer to Section F. of this Chapter for a description of the non-fatal cession errors.

### 4. Cession Update Screen (Exhibit IV-D-5)

The Cession Update screen provides Servicing Carriers with a means to correct or change an error-free cession record. Servicing Carriers may locate a cession record by entering search criteria consisting of company number, policy effective year, policy identification number, and record number.

# CAR Manual of Administrative Procedures Chapter IV Cession Rules and Procedures Revision Date Page 26 of 43

### 5. Fatal Cessions Screen (Exhibit IV-D-6)

Only those cessions submitted via FTP transmission that contained a fatal error will appear on this screen. Cessions added through the online cession reporting application that contain a fatal error are not accepted at point of entry and will not appear on the Fatal Cessions screen. This screen is populated each time CAR loads cession records to its cession database file. Refer to Sections A.3.a. and F. of this Chapter for additional information.

## 6. Batch Totals Screen (Exhibit IV-D-7)

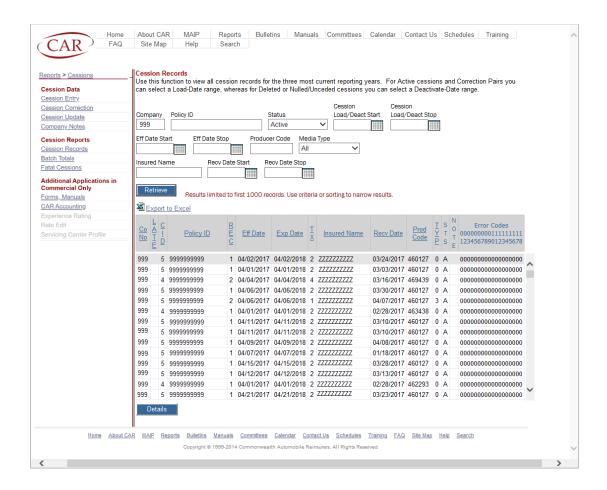
The Batch Totals screen provides Servicing Carriers with a summary report that identifies, by batch, total cessions received, type of submission (add or correction), type of media used for submission (online or FTP), batch receipt date and load date.

## 7. Company Notes Screen (Exhibit IV-D-8)

The Company Notes screen is for internal company use and may be used by Servicing Carriers to add informational notes on a specific policy.

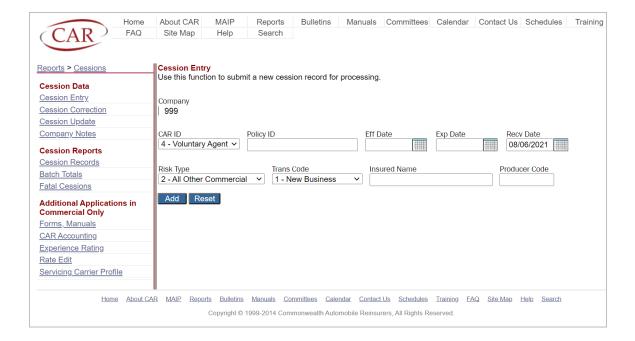
# CAR Chapter IV Cession Rules and Procedures Revision Date Page 27 of 43

## EXHIBIT IV-D-1 CESSIONS RECORDS SCREEN



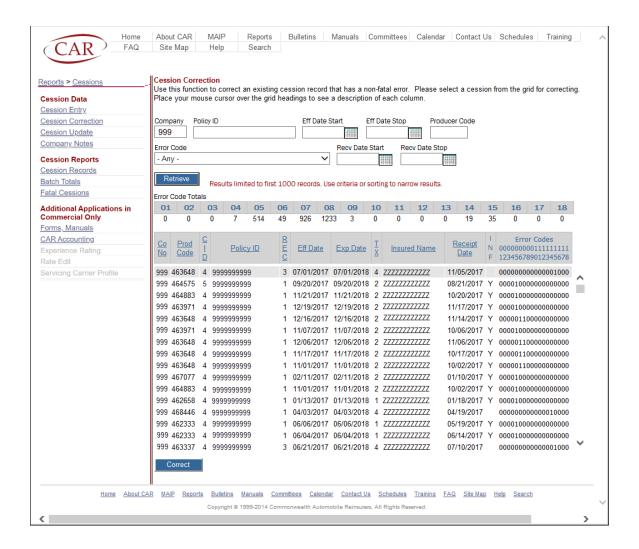
CAR Chapter IV Cession Rules and Procedures
Revision Date Page 28 of 43

## EXHIBIT IV-D-2 CESSION ENTRY SCREEN



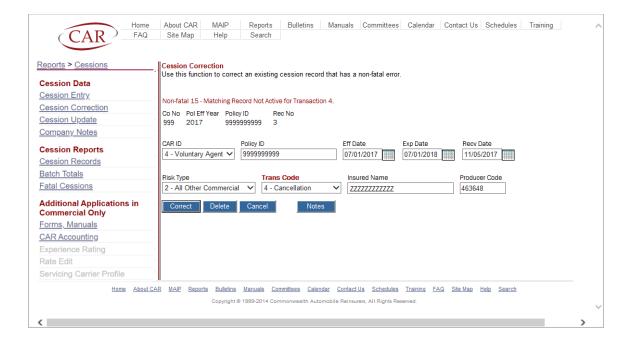
## CAR Manual of Administrative Procedures Chapter IV Cession Rules and Procedures Revision Date Page 29 of 43

### EXHIBIT IV-D-3 CESSION CORRECTION SCREEN



CAR Manual of Administrative Procedures
Chapter IV Cession Rules and Procedures
Revision Date Page 30 of 43

## EXHIBIT IV-D-4 CESSION CORRECTION DETAIL SCREEN



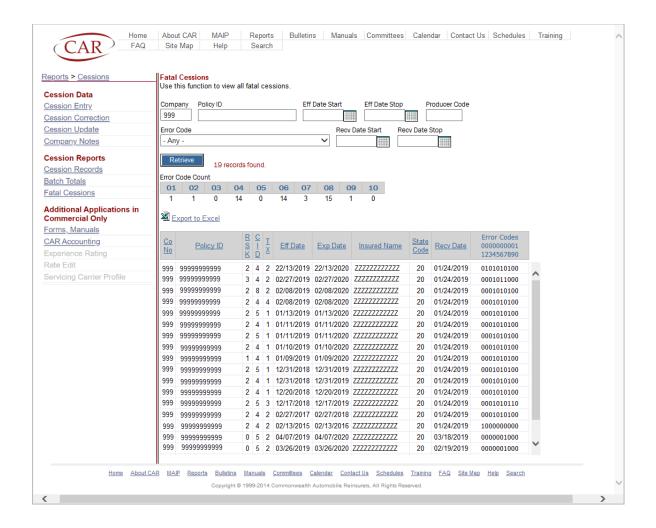
CAR Chapter IV Cession Rules and Procedures
Revision Date Page 31 of 43

## EXHIBIT IV-D-5 CESSION UPDATE SCREEN



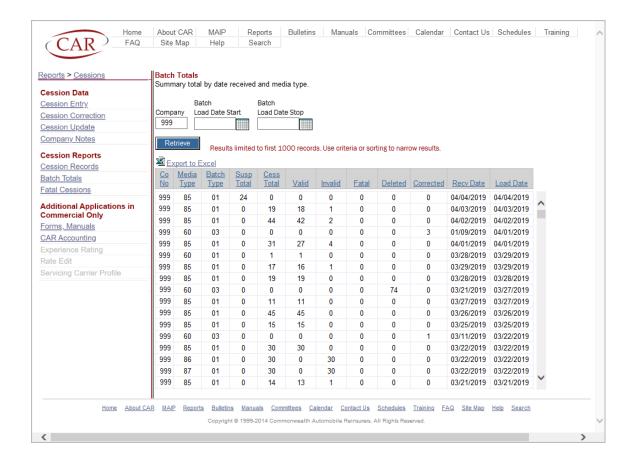
# CAR Manual of Administrative Procedures Chapter IV Cession Rules and Procedures Revision Date Page 32 of 43

## EXHIBIT IV-D-6 FATAL CESSIONS SCREEN



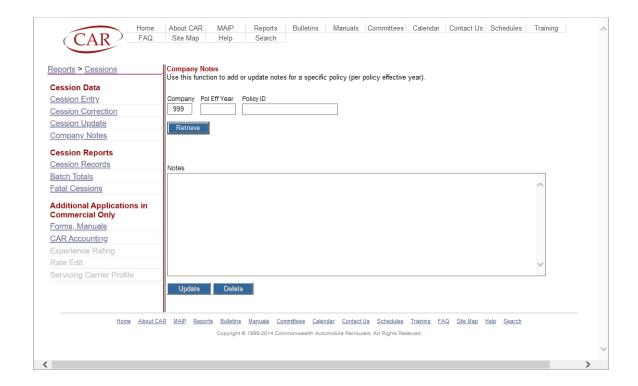
CAR Chapter IV Cession Rules and Procedures
Revision Date Page 33 of 43

## EXHIBIT IV-D-7 BATCH TOTALS SCREEN



CAR Chapter IV Cession Rules and Procedures
Revision Date Page 34 of 43

## EXHIBIT IV-D-8 COMPANY NOTES SCREEN



# CAR Manual of Administrative Procedures Chapter IV Cession Rules and Procedures Revision Date Page 35 of 43

### E. Cession Correction Procedures

CAR performs fatal and non-fatal edit routines against all cession records and cession corrections. Cession records added via FTP transmission that contain a fatal error (refer to Section F. of this Chapter), will be rejected and will not be loaded to CAR's permanent cession database file. The Servicing Carrier must resubmit the corrected record in a future submission. Cession records added through CAR's online Cession Entry screen are rejected at point of entry and will not be accepted if the information entered creates a fatal error. Cession records that are flagged with a non-fatal cession error (refer to Section G. of this Chapter) may be corrected as follows:

### 1. Processing a Cession Correction

A cession record with a non-fatal cession error may be corrected via CAR's online Cession Correction screen (Exhibit IV-D-4). Servicing Carriers should change only those field(s) which they are correcting, and do not need to enter all the fields of the cession record. If a Servicing Carrier attempts to change a field for which a correction is not allowed (refer to Fatal Error Code 14 in Section F. of this Chapter), an error message will be displayed. The cession receipt date of the corrected cession record will remain equal to the cession receipt date assigned to the original cession record.

## 2. Acknowledgment of Cession Corrections

To verify cession correction activity, a Servicing Carrier should reference the online Cession Records screen (Exhibit IV-D-1) on a regular basis. Additionally, the online Batch Totals screen (Exhibit IV-D-7) provides a summary of the manner by which the cession record was reported and the type of action taken and may be used by the Servicing Carrier for balancing purposes.

Servicing Carriers must report any identified cession correction problems to CAR as soon as possible so that CAR may process the necessary adjustments.

### F. Fatal Cession Edits

If a Servicing Carrier attempts to add, via CAR's online Cession Entry screen (Exhibit IV-D-2) or via FTP transmission, a cession record containing one of the following fatal cession errors, the records will not be accepted or added to CAR's cession database. If a Servicing Carrier attempts to correct a cession record via CAR's online Cession Correction (Exhibit IV-D-4) or Cession Update (Exhibit IV-D-5) screens and creates one of the following fatal cession errors, the system will display the error created and will not allow the correction to be made.

Those cession records added via FTP transmission that were rejected and therefore not loaded to CAR's cession database file because the cession records

# CAR | Manual of Administrative Procedures Chapter IV | Cession Rules and Procedures Revision Date | 2021.09.08 | 36 of 43

contained a fatal cession error, will be displayed on the Fatal Cessions screen (Exhibit IV-D-6).

Refer to the Cession Edit Package for detailed cession edit information, including cession correction options. A link to the Cession Edit Package can be found on CAR's website under the Manuals tab.

The fatal cession add and cession correction errors are as follows:

1. Fatal Error Code 1 – Effective Year Invalid

The effective year must be one of the three currently reportable years.

2. Fatal Error Code 2 – Company Number/Policy Effective Date Invalid

The company number must be a valid three-digit company number.

The policy effective date must be valid. The effective month must be 01-12 and the effective day must be 01-31.

- 3. Fatal Error Code 3 Reserved for Future Use
- 4. Fatal Error Code 4 Ineligible to Report Policy Effective Date

The policy effective date must fall within the cession eligible start and stop dates for each company, based upon the information contained on CAR's Company File.

5. Fatal Error Code 5 – Date Received Invalid

Servicing Carriers may report a cession no more than ninety days prior to the policy effective date.

6. Fatal Error Code 6 – CAR ID Code Invalid

The CAR ID Code must be a valid CAR ID Code for that effective year, effective month and company number.

7. Fatal Error Code 7 – Risk Indicator Code Invalid

For policies effective December 31, 2021 and prior, the reported risk indicator must be 1 (Taxicab, Limousine, or Car Service), or 2 (Other Commercial (Not Taxicab, Limousine, or CAR Service)).

For policies effective January 1, 2022 and subsequent, CAR will convert any risk indicator with value 1 to a value of 2.

# CAR | Manual of Administrative Procedures Chapter IV | Cession Rules and Procedures Revision Date | 2021.09.08 Page | 37 of 43

8. Fatal Error Code 8 – Market Indicator/Servicing Carrier Invalid

The risk indicator reported on the cession record must be valid for the Servicing Carrier.

9. Fatal Error Code 9 – Transaction Code Invalid

The reported transaction code must be 1 (New Business), 2 (Renewal Business), 4 (Policy Not Taken or Cancelled), or 5 (Policy Not Ceded).

10. Fatal Error Code 10 – State Code Invalid

The state code on all cession submitted via FTP transmission must equal 20.

This edit is performed on cession adds only.

- 11. Fatal Error Code 11 Reserved for Future Use
- 12. Fatal Error Code 12 Reserved for Future Use
- 13. Fatal Error Code 13 Reserved for Future Use
- 14. Fatal Error Code 14 Correction Not Allowed

The following cession corrections are not allowed:

- 1. Company number corrections
- 2. Changes to policy number or policy effective year on Transaction 4 or Transaction 5 cession records.
- 3. Transaction 1 and 2 cession records may not be changed to Transaction 4 or 5 cession records. Transaction 4 and 5 cession records may not be changed to Transaction 1 or 2 cession records.
- 4. Transaction 4 cession records may not be changed to Transaction 5 cession records. Transaction 5 cession records may not be changed to Transaction 4 cession records.

This edit is performed for cession corrections only.

There are also other scenarios where cession corrections are limited. Any correction attempted to those records flagged with the following non-fatal errors, other than the identified allowed corrections, will also generate a Fatal Error Code 14 – Correction Not Allowed.

# CAR | Manual of Administrative Procedures Chapter IV | Cession Rules and Procedures Revision Date | 2021.09.08 | 7 age | 38 of 43

- 1. Non-Fatal Error Code 9 Effective Date Inconsistent on Transaction 4
  - Corrections to Effective Month and Effective Day are allowed
  - Delete allowed
- 2. Non-Fatal Error Code 10 Effective Date Inconsistent on Transaction 5
  - Corrections to Effective Month and Effective Day are allowed
  - Delete allowed
- 3. Non-Fatal Error Code 11 Date Received Invalid with Effective Date on Transaction 5
  - Delete allowed
- 4. Non-Fatal Error Code 12 Transaction 5 Invalid for Producer
  - Corrections to Producer Code are allowed
  - Corrections to CAR ID Code are allowed
  - Delete allowed
- 5. Non-Fatal Error Code 13 Premium/Losses Reported on Transaction 5
  - Delete allowed
- 6. Non-Fatal Error Code 14 No Matching Record for Transaction 4
  - Delete allowed
- 7. Non-Fatal Error Code 15 Matching Record Not Active for Transaction 4
  - Delete allowed
- 8. Non-Fatal Error Code 16 No Matching Record for Transaction 5
  - Delete allowed
- 9. Non-Fatal Error Code 17 Matching Record Not Active for Transaction 5
  - Delete allowed
- 10. Non-Fatal Error Code 18 Risk Indicator Inconsistent on Transaction 5
  - Delete allowed

### **G.** Non-Fatal Cession Errors

CAR performs non-fatal edits against all cession and cession correction records. A non-fatal error is considered to be a minor error, and therefore, records flagged with a non-fatal cession error are immediately loaded to CAR's permanent cession database file. Servicing Carriers may correct these errors as specified in Section E.1. of this Chapter.

The online Cession Correction screen (Exhibit IV-D-3) is updated each time CAR loads cession records to its cession database file. It displays all cession records for the three most current cession reporting years that have a non-fatal cession error.

# CAR | Manual of Administrative Procedures Chapter IV | Cession Rules and Procedures Revision Date | 2021.09.08 Page | 39 of 43

The non-fatal cession add and cession correction errors are as follows:

a. Non-Fatal Error Code 1 – Policy Number Invalid

The policy number must be between three and sixteen alphanumeric characters and must be left-justified. In addition, the policy number may only contain letters and numbers; no special characters or embedded spaces are allowed.

b. Non-Fatal Error Code 2 – Policy Expiration Date Invalid

The policy expiration date must be a valid, numeric date. The expiration month must equal 01-12, and the expiration day must equal 01-31.

c. Non-Fatal Error Code 3 – Policy Expiration Date Invalid with Policy Effective Date

The policy expiration date must be greater than or equal to the policy effective date, but cannot exceed the policy effective date by more than two years.

d. Non-Fatal Error Code 4 – Insured's Name Invalid

The insured's name must be at least one character, but no more than sixteen alpha-numeric characters, and must be left-justified. The first position must contain a letter or a number. For positions 2-16, the following characters are also valid:

- apostrophes (')
- ampersands (&)
- dashes (-)
- commas (,)
- periods (.)
- spaces ()
- pound signs (#)

## e. Non-Fatal Error Code 5 – Invalid Producer Code

The producer code/CAR ID combination must be valid for the company and effective year according to CAR's Producer Code Matrix file. Transaction 4 and 5 cessions do not process through this edit. Cessions which fail this edit do not go through non-fatal cession edits 6 and 7.

# CAR Manual of Administrative Procedures Chapter IV Cession Rules and Procedures Revision Date Page 40 of 43

f. Non-Fatal Error Code 6 – Risk or Month Invalid for Producer

CAR uses the risk indicator and the effective date on the cession record to determine whether the producer code/CAR ID Code combination is valid for that company and date, as indicated on CAR's Producer Code Matrix file. Transaction 4 and Transaction 5 cession records do not go through this edit. Cessions which fail this edit do not go through non-fatal cession edit 7.

g. Non-Fatal Error Code 7 – Invalid Date for Producer Code

The effective date on Transaction 1 and Transaction 2 cession records must be before the producer's termination date as listed on CAR's Producer Code Matrix file. Transaction 4 and Transaction 5 cession records do not process through this edit.

h. Non-Fatal Error Code 8 – Duplicate Policy Number/Effective Date

Only one active Transaction 1 or Transaction 2 cession record may exist on a policy for each policy number/effective year combination.

i. Non-Fatal Error Code 9 – Effective Date Inconsistent on Transaction 4

The effective month and day of the Transaction 4 cession record must match the active, in-force Transaction 1 or Transaction 2 cession record in order to null that cession. For this edit, correction to the effective month and day are allowed. Deletion of this record is allowed.

j. Non-Fatal Error Code 10 – Effective Date Inconsistent on Transaction 5

The effective month and day of the Transaction 5 cession record must match the active, in-force Transaction 1 or Transaction 2 cession record in order to null that cession.

k. Non-Fatal Error Code 11 – Date Received Invalid with Effective Date on Transaction 5

CAR must receive a Transaction 5 cession record prior to the policy effective date of the active, in-force cession.

# CAR | Manual of Administrative Procedures Chapter IV | Cession Rules and Procedures Revision Date | 2021.09.08 | 41 of 43

1. Non-Fatal Error Code 12 – Transaction 5 Invalid for Producer

If the producer code reported on the Transaction 5 cession record is set up for the 100% cede and auto backdating option, the Transaction 5 cession record will not uncede the active, in-force cession regardless of when CAR receives the Transaction 5 cession record.

m. Non-Fatal Error Code 13 – Premiums/Losses Reported on Transaction 5

The premium and losses on a policy must net to \$0 for a Transaction 5 cession record to be applied.

n. Non-Fatal Error Code 14 – No Matching Record for Transaction 4

A Transaction 1 or Transaction 2 cession record must exist on the policy in order for the Transaction 4 cession record to be applied. Cession correction records do not go through this edit.

o. Non-Fatal Error Code 15 – Matching Record Not Active for Transaction 4

There must be an active, in-force Transaction 1 or Transaction 2 cession record on the policy in order for the Transaction 4 cession record to be applied.

p. Non-Fatal Error Code 16 – No Matching Record for Transaction 5

A Transaction 1 or Transaction 2 cession record must exist on the policy in order for the Transaction 5 cession record to be applied. Cession correction records do not go through this edit.

q. Non-Fatal Error Code 17 – Matching Record Not Active for Transaction 5

There must be an active, in-force Transaction 1 or Transaction 2 cession record on the policy in order for the Transaction 5 cession record to be applied.

r. Non-Fatal Error Code 18 – Risk Indicator Inconsistent on Transaction 5

The risk indicator on the Transaction 5 cession record must match the risk indicator on the active, in-force Transaction 1 or Transaction 2 cession record in order for the Transaction 5 cession record to be applied. Cession correction records do not go through this edit.

# CAR Manual of Administrative Procedures Chapter IV Cession Rules and Procedures Revision Date Page 42 of 43

### H. Cession Backdate Criteria

A Servicing Carrier that requests a cession backdate must be able to prove that the policy was intended to be ceded and must believe that its failure to submit the cession on a timely basis was outside of its control. A request that explains the situation and provides pertinent documentation should be provided to CAR and should include information to identify the cession record (e.g., CAR ID Code, Policy Number, Policy Effective Date, Insured's Name, etc.).

## 1. Eligibility for Cession Backdates

CAR has the authority to grant a cession backdate for Transaction 1 (New Business) and Transaction 2 (Renewal) cession records if any of the following conditions are met:

- a. Cessions for business written by an ERP with which the Servicing Carrier does not have a voluntary contract will be backdated by CAR when the Servicing Carrier can prove that:
  - (1) The ERP acted in an untimely or improper manner.
  - (2) The Servicing Carrier added the cession via CAR's online cession reporting application or reported the cession via FTP transmission within ten business days of the date that it became aware of the problem.
- b. CAR will backdate cessions when the Servicing Carrier can prove that the failure to add the cession using CAR's online cession reporting application was outside of its control.

The incorrect actions or omissions of a producer with whom the Servicing Carrier has a voluntary contract, or an employee of the Servicing Carrier is considered to be within the control of the Servicing Carrier and is, therefore, not a valid reason to grant a cession backdate. Additionally, not having access to CAR's online cession reporting application is also not a valid reason for granting a cession backdate.

- c. Cessions will also be backdated by CAR provided that:
  - (1) The Servicing Carrier informs CAR of a company systems problem that prevented the Servicing Carrier from reporting cessions to CAR.
  - (2) CAR's online cession reporting application or FTP server is unavailable during the course of a business day.

# CAR Manual of Administrative Procedures Chapter IV Cession Rules and Procedures Revision Date Page 43 of 43

### 2. Cession Backdate Requests for CAR Committee Review

Cession backdate requests not meeting the conditions specified in Section H.1. will be denied by CAR. The Servicing Carrier may appeal CAR's decision to CAR's Compliance and Operations Committee within 45 days of the policy being listed on the online Error Policies Screen, or sooner, if the company discovers the error earlier. The appeal letter should be sent to CAR's Operations Services Department and must provide documentation to substantiate the Servicing Carrier's intent to cede the policy for which the cession backdate has been requested. All information received by CAR will be reviewed to assure that the company has met all of the necessary conditions. For each cession backdate approved, the Servicing Carrier will be assessed a \$25 processing fee in CAR's next quarterly cash flow. The appeal letter should include the following:

- a. For each policy for which a cession backdate is requested, a photocopy of the Declaration page containing the statistical coding indicating that the policy is ceded must be supplied. If this documentation is not available, other internal documentation clearly demonstrating a decision to cede may be substituted.
- b. The documentation must demonstrate that the decision to cede the policy was made on or before the policy effective date for a Transaction 2 cession or was made within 23 calendar days subsequent to the policy effective date for a Transaction 1 cession.
- c. The premium records must have been reported within two accounting months of the policy effective date (e.g., premium for a policy with a March effective date must be reported no later than the due date of the April accounting/statistical submission) and must be reported as ceded business.
- d. The company must demonstrate that it is utilizing sound cession verification procedures and that it has implemented procedures to assure that the problems which created the need for the backdate request have been rectified.